RPM Chassis Build Sheet Order ID:

Updated: February 2025

Thank you for considering the puchase of a RPM Chassis. Please fill out the following forms in order to submit your complete order or quote request. Our team is dedicated to not only provide you with a high performance, high quality product, but offer the added service and support that you need. Please feel free to contact us with any questions or concerns you may have.

| <b>How to Order:</b> Fill out th    | nese Build Sheets and submit your or | der at rpm          | chassis@aol.com                               |   |
|-------------------------------------|--------------------------------------|---------------------|---|---|
| RPM Chassis, LLC<br>854 Mountain Rd |                                      | Submit Your Order   |   |   |
|                                     |                                      | Phone: 717-226-1743 |   |   |
| Newville, PA 17241                  |                                      |                     | @rpmchassis.net                               |   |
|                                     |                                      |                     | nchassis@aol.com                              |   |
| Contact Information:                |                                      |                     |   |   |
| Contact:                            |                                      | Email:              |   |   |
| Phone:                              |                                      | Fax:                |   |   |
| Billing Address:                    |                                      |                     | Shipping Address: (if different from Billing) |   |
|                                     |                                      | _                   |   | _ |
|                                     |                                      | <del>-</del><br>    |   |   |
| Team Information:                   |                                      |                     |   |   |
| Team Name:                          |                                      | Car No:             | Engine Size:                                  |   |
| Crew Chief:                         |                                      | Driver              |   |   |
| What tracks or series do            | o you race at?                       |                     |   | _ |
|                                     |                                      |                     |   |   |
| Order Info:                         |                                      |                     |   |   |
| Order Date:                         | Requested Delivery                   |                     |   |   |
| Payment Schedule                    | Payment Method: All CC tra           | ansactions          | will be subject to a 3.5 % fee                |   |
| Option 1 - \$15                     | 500 down, balance at delivery        |                     | Credit Card No:                               |   |
|                                     |                                      |                     | Expiration:                                   |   |
| Option 2 <i>- Pai</i>               | id in Full                           |                     | Name:   | _ |
|                                     |                                      |                     | Check No:                                     |   |

# **Step 1: Select Your Option**

DIRECTIONS:

1. Select your Option (1 - 3)

| <b>Option 1</b> - <i>RPM Bare</i><br>Add moto  | \$4,575<br>\$4,850  |  |         |
|--|---|--|---------|
| Option 2 - RPM Starter   | Package   |  | \$6,110 |
| <ol> <li>Frame</li> <li>Radiator Deflector</li> <li>Floor Pan</li> </ol>                       | <ul><li>4. Dzus Fasteners</li><li>5. Std. Lower Kick Panels</li><li>6. Rear Motor Plate</li></ul> | 7. Fiberglass Body (white or black)  |         |
| Option 3 - RPM Racei   | Package   |  | \$6,950 |
| <ol> <li>Frame</li> <li>Floor Pan</li> <li>Rear Motor Plate</li> <li>Dzus Fasteners</li> </ol> | 6. Front Axle - Standard  | <ul><li>9. Front Torsion Arms (B)</li><li>10. Rear Torsion Arms (B)</li><li>11. Fiberglass Body (white or black)</li></ul> |         |

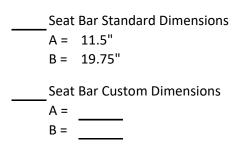
| Step 2: Build Your Chassis | options in this section in | cluded with price of chassis) |                 |     |
|----------------------------|----------------------------|-------------------------------|-----------------|-----|
| Chassis Model:             | Standard Heigh             | t Tall                        |                 |     |
| Wheel Base                 | 87" / 40"                  | 86" / 39"                     |                 |     |
| Left Bottom Rail:          | No Raise                   | 1" Raise                      |                 |     |
| Radiator                   | Hoop                       | "X"                           |                 |     |
| Nerf Bars:                 | Short                      | Long                          |                 |     |
| Steering Mounts:           | Cross Tube                 | 1/2 Box                       | Both            |     |
| Fuel Tank Type:            | ATL - KK Style - 28        |                               |                 | nde |
|                            | Fuel Safe / Sald           |                               |                 |     |
| Shifter Cable Tab:         | Yes - Shifter Ty           | De: □ Sur-Loc/DMI □ MPD □     | ☐ Twist Lock No |     |
| Throttle Pedal Spud:       | Yes (14" from rea          | of motorplate is std)         | No              |     |
| Brake Line Tabs:           | None                       | 2 Wheel                       | 3 Wheel         |     |
| Shock Spuds:               | Threaded                   | Unthreade                     | <u></u>         |     |
| Step 2.1: Customize Your C | hassis - Chassis Opt       | ions                          |                 |     |
| Crimp Lock Nuts, Welded O  | •                          |                               | \$65.0          | 0   |
| Right Side Safety Bar:     |                            | rizontal                      | \$44.0          |     |
| Left Side Safety Cage:     | <del></del> Ve             | rtical                        | \$135.0         |     |
| Ratchet Seatbelt Spud:     | <del></del>                |                               | \$35.0          |     |
| Double Top Wing Mount:     |                            |                               | \$175.0         |     |
| Roll Cage Halo:            | <u> </u>                   |                               | \$225.0         | Ю   |
| Step 2.2: Customize Your C | hassis - Body Optio        | ns and Powder Coating         |                 |     |
| Body Color:                |                            |                               |                 |     |
| Black or White             |                            | Color:                        | _               |     |
| Red, Orange, Yellow        | or Blue                    | Color:                        | <br>\$15        | 'n  |
| L.S. Enclosure Panel       |                            |                               | \$15<br>\$11    |     |
| Carbon Fiber               | i ibergiass                |                               | Call for pricin |     |
|                            |                            |                               |                 |     |
| Body Mounted:              |                            |                               | \$300.0         | 0   |
| Rear Lower Panel Type:     | Standard Alumi             | num Kick Panels               |                 |     |
|                            | Full Enclosure F           | S Kick Panel and Standard LS  | S Panel \$30.0  | Ю   |
| Front Lower Panel Type:    | None                       |                               |                 |     |
|                            |                            | S Engine Enclosure Panels     | \$140.0         | 0   |
| Items To Powder Coat:      |                            |                               |                 |     |
| Frame - Standard Co        | lor                        | Color:                        | \$396.0         | ın  |
| Frame - Custom Cold        |                            | Color:                        | <u></u>         |     |
| Frame - Candy Color        | •                          | Calar                         |                 |     |
| Floor Pan                  |                            | Color:                        | <u> </u>        |     |
| Rear Standard Kick P       | Panel Set                  | Color:                        | \$27.0          |     |
| Rear Enclosure Kick        |                            | Color:                        | \$47.0          |     |
| Front Enclosure Pan        |                            | Color:                        | <br>\$40.0      |     |
| TOTAL ETICIOSULE PAIN      | C13                        | COIOI .                       |                 |     |
| Additional Instructions:   |                            |                               |                 |     |

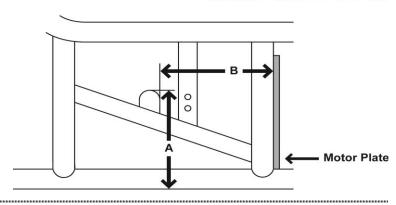
RIGHT SIDE VIEW

| Driver Info: |         |            |
|--------------|---------|------------|
| Height:      | Weight: | Seat Type: |

## Step 3: Customize Your Chassis - Seat Bar Layout

A is measured from the bottom of the lower frame rail to the top of the seat bar on the right side. B is measured from the rear of the motor plate to the front edge of the seat bar in the center of the car.



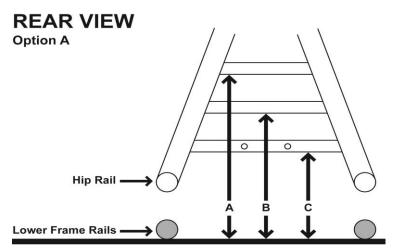


#### Step 3.1: Customize Your Chassis - Cage A-Frame

Option A: A-Frame is mounted to the

A, B, and C are measured from the bottom of the lower frame rail to the lower edge of each cross member. Use a straight edge across the bottom of the frame rails. Measure on the right side of the A-Frame. Raised rail cars will vary on the left side.

| outside fra                      | me rails.                         |
|----------------------------------|-----------------------------------|
| A =<br>B =                       | dard Dimensions 42" 34.75" 28.25" |
| Custo<br>A = _<br>B = _<br>C = _ | om Dimensions - Must Specify      |



Option B: A-Frame is mounted on the rear cross member, giving driver more room.

|             | , 5                         |
|-------------|-----------------------------|
| Stand       | lard Dimensions             |
| _<br>A =    | 42"                         |
| B =         | 34.75"                      |
| C =         | 28.25"                      |
| <br>_ Custo | om Dimensions - Must Specif |

B = \_\_\_\_\_ C = \_\_\_\_

| Option B                 |  |  |
|--------------------------|--|--|
|                          |  |  |
| Cross Member Behind Seat |  |  |
| Lower Frame Rails —      | $\begin{array}{cccccccccccccccccccccccccccccccccccc$ |  |

### **Step 4: Choose Your Extras**

Additional Parts with car purchase

- 1 Front Axle (black, raw)
- 2 W-Link with straps (black)
- 3 Tie Rod (black)
- 4 Drag Link (black)
- 5 Tubular Wing Tree (black)
- 6 2 Top Wing Posts (black)
- 7 2 Nose Wing Post (stainless)

## Add Ons:

Please use this section to list any chassis extras, additional components not included in your package or spare parts for stock. If you have a custom request, it can also be submitted below.

| QTY | PART ID | ADD ONS | UNIT PRICE |
|-----|---------|---------|------------|
|     |         |         |            |
|     |         |         |            |
|     |         |         |            |
|     |         |         |            |
|     |         |         |            |
|     |         |         |            |
|     |         |         |            |
|     |         |         |            |
|     |         |         |            |
|     |         |         |            |
|     |         |         |            |
|     |         |         |            |
|     |         |         |            |
|     |         |         |            |
|     |         |         |            |
|     |         |         |            |
|     |         |         |            |
|     |         |         |            |
|     |         |         |            |
|     |         |         |            |
|     |         |         |            |
|     |         |         |            |
|     |         |         |            |